

CONTEG DATA SHEET

version: 27-09-2010

ACCESSORIES

SHELVING SHELVING ACCESSORIES

CONTEG, spol. s r.o.

Headquarters Czech Republic: Na Vítězné pláni 1719/4 140 00 Prague 4

Tel.: +420 261 219 182 Fax: +420 261 219 192

conteg@conteg.com www.conteg.com

Local Offices:

+43 699 1819 7071 Austria: Benelux: +32 477 957 126 Eastern Europe: +49 172 848 4346 France: +33 686 074 386 Germany: +49 170 523 4958 +7 495 506 1328 Russia:



CONTEG SOLUTIONS decade!



19" FIXED LITE SHELVES SERIES DP-PT -

- Made of 1.5mm sheet steel
- · Supporting brackets included
- Load rating max. 20kg balanced load; maximum load rating decreased to 25% when mounted only on front pair of vertical extrusions (shelves depth 150, 250, and 350mm)
- Longer supporting bracket DP-PO-PD can be used

See the table "Supporting brackets" below

Code	w	D in mm	н	min-max dist.1	max. dist.²
DP-PT-150	19"	150	1U	75-121	370
DP-PT-250	19"	250	1U	125-221	470
DP-PT-350	19"	350	1U	175-321	570
DP-PT-450	19"	450	1U	225-421	670
DP-PT-550	19"	550	1U	275-521	770
DP-PT-650	19"	650	1U	325-621	870
DP-PT-750	19"	750	1U	375-721	970
DP-PT-850	19"	850	1U	425-821	1070

¹ between standard front and rear brackets in mm

² between front and rear brackets with - DP-PO-PD

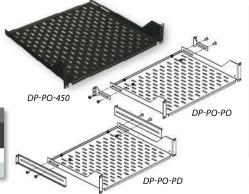


19" FIXED SHELVES SERIES DP-PO

- Made of 2mm sheet steel
- Possibility of adding supporting brackets
- Load rating max. 60kg balanced load (when supported brackets applied - ordered separately); load rating decreased to 25% when mounted only on front pair of vertical extrusions - shelves depth 150, 250, and 350mm)

SUPPORTING BRACKETS					
Code	Туре	Packing	Length in mm	Height	
DP-PO-PO	Standard	1 PAIR	88	1U	
DP-PO-PD	Extended	1 PAIR	298	1U	

* compatible with DP-PO-xxx, DP-PT-xxx



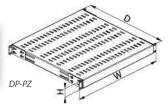
Code	w	D in mm	н	min-max dist.¹	max. dist.²
DP-PO-150	19"	150	1U	75-180	385
DP-PO-250	19"	250	1U	125-265	470
DP-PO-350	19"	350	2U	230-380	585
DP-PO-450	19"	450	2U	260-480	685
DP-PO-550	19"	550	2U	360-580	785
DP-PO-650	19"	650	2U	460-680	885
DP-PO-750	19"	750	2U	560-780	985
DP-PO-850	19"	850	2U	660-880	1085

- ¹ between standard front and rear brackets in mm
- ² between front and rear brackets with DP-PO-PD

19" FIXED HIGH-LOAD SHELVES SERIES DP-PZ

- Made of 2mm sheet steel, strengthened by two metal bars
- Four supporting brackets for mounting on vertical extrusions included
- Load rating max.
 100kg balanced load



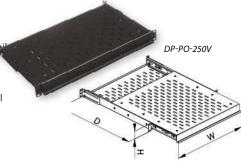


Code	w	D in mm	н	min-max distance¹
DP-PZ-450	19"	450	1U	113-463
DP-PZ-550	19"	550	1U	213-563
DP-PZ-650	19"	650	1U	313-663
DP-PZ-750	19"	750	1U	413-763
DP-PZ-850	19"	850	1U	513-863

between standard front and rear brackets in mm

19" PULL-OUT SHELVES SERIES DP-PO-V

- Made of 1.5mm sheet steel
- Height 1U
- Equipped with one pair of side telescopic
- Supporting brackets included
- Load rating max. 25kg balanced load; maximum load rating decreased to 25% when mounted only on front pair of vertical extrusions (shelves depth 250 and 350mm)




Code	w	D in mm	н	min-max dist.1
DP-PO-250V	19"	250	1U	155-370
DP-PO-350V	19"	350	1U	255-470
DP-PO-450V	19"	450	1U	355-570
DP-PO-550V	19"	550	1U	455-670
DP-PO-650V	19"	650	1U	555-770
DP-PO-750V	19"	750	1U	655-870

¹ between standard front and rear brackets in mm

19" PULL-OUT HIGH LOAD SHELVES SERIES DP-PZ-V

- Made of 2mm, 2.5mm sheet steel
- Height 1U
- Max. pull-out 450mm
- Load rating max. 80kg balanced load



Code	н	W	D in mm	min-max distance ¹
DP-PZ-450V	1U	19"	505	296-507
DP-PZ-550V	1U	19"	605	406-607

¹ between standard front and rear brackets in mm

CONTEG SOLUTIONS

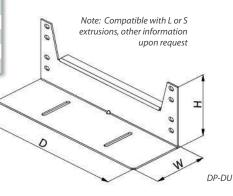


SUPPORTING RAILS

- Made of 2mm sheet steel
- Mounting on side holes of vertical extrusions with mounting kits DP-MO-01 (not included)
- Color powder coated RAL (standard RAL 9005)
- Space between rails provides effective cooling of installed active devices
- · Load rating max. 50kg balanced load

11/2 /		
	SUPPORTING RAILS	
Code	Distance between front and rear vertical L type extrusions (mm)	Depth (D)
DP-DU-300	296	242
DP-DU-400	396	342
DP-DU-500	496	442
DP-DU-600	596	542
DP-DU-700	696	642
DP-DU-800	796	742
DP-DU-900	896	842
DP-DU-1000	996	942
DP-DU-1000	996	942





Rack	max. DP-DU
RHF 60/100	900
RDF 80/80	700
RDF 80/100	900
RSF 60/80	700
RSF 60/100	900
RSF 80/80	700
RSF 80/100	900
RSB 60/90 ¹	800
ROF 60/60	500
ROF 60/80	700
ROF 60/100	900
ROF 80/60	500
ROF 80/80	700
ROF 80/100	900
ROP 65/60	500
ROP 65/80	700
RMF 60/60	500
RMF 60/80	700
RMF 60/100	900
RMF 80/80	600
RMF 80/100	800
Rx7 60/60	500
Rx7 60/80	700
Rx7 60/100	900
Rx7 80/80	700
Rx7 80/100	900

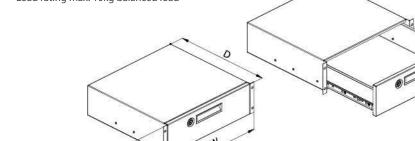
¹ only if extrusions are installed

*NOTE: For installation in racks 1200mm deep is necessary to use S-type extrusions

19" PULL-OUT DRAWER DP-DD

H - 88mm (2U) W - 80mm

- Made of 1.25 and 1.5mm sheet steel
- Height 3U
- Max. pull-out distance 280mmLoad rating max. 10kg balanced load

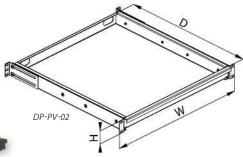


19" PULL-OUT DRAWER					
Code	H in U	w	D in mm		
DP-DD-03	3	19"	430		

19" PULL-OUT KEYBOARD HOLDER SERIES DP-PV

- Made of 1.5mm sheet steel
- Max. keyboard width 400mm and height 36mm
- Depth of shelf 480mm
- Max. pull-out distance 330mm
- Supporting brackets included





Code	w	D in mm	н
DP-PV-02	19"	480	1U

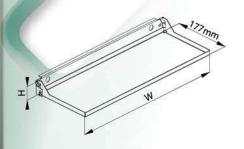
Supporting brackets DP-PV-PD for installation into racks depth 800 and 1000mm available optionally



9" FOLDING KEYBOARD HOLDER SERIES DP-PV

- Enables keyboard placement in front of sliding vertical extrusions
- Max. keyboard size 480x175mm
 Height 1U
- Fix keyboard to shelf using self-adhesive velcro - 8 pcs of size 12 x 25mm included

Code	w	н
DP-PV-01	19"	1U



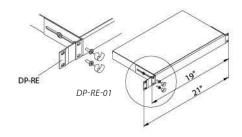




21" ADAPTORS

• Allow use of 19" equipment in 21" rack





Code	H in Units
DP-RE-01	1
DP-RE-02	2
DP-RE-03	3